

2022 Calendar Year Budget Presentation

July 11, 2022



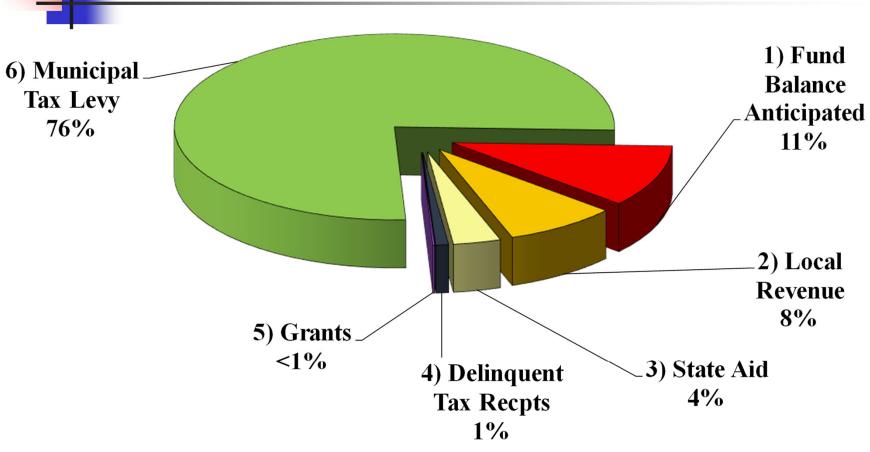
Breakdown of Revenues

	2022 Proposed	Adopted 2021 Budget		<u>Variance</u>		<u>%</u>
1) Fund Balance Anticipated	\$ 1,614,000	\$	1,200,000	\$	414,000	34.5
2) Local Revenue *	1,235,010		1,236,638		(1,628)	(0.1)
3) State Aid	520,574		520,574		-	-
4) Delinquent Tax Rcpts.	140,000		175,000		(35,000)	(20.0)
5) Grants	17,756		47,039		(29,283)	(62.3)
6) Tax Levy-Muni	 11,408,830		10,777,342		631,488	5.9
Total	\$ 14,936,170	\$	13,956,593	\$	979,577	7.0

^{*} Local Revenues Include: Lisences, Fees & Permits, Interest, Park Receipts, Hotel Tax, Construction Code, etc.



2022 Revenues as a % of Total







2022 Amount to be Raised by Taxation (Increase of 5.9% or \$631,488)

<u>\$11,408,830</u>

*Maximum permitted to be Raised by Taxation

\$11,679,135

Amount below CAP

\$270,305

^{*} Includes CAP Banks



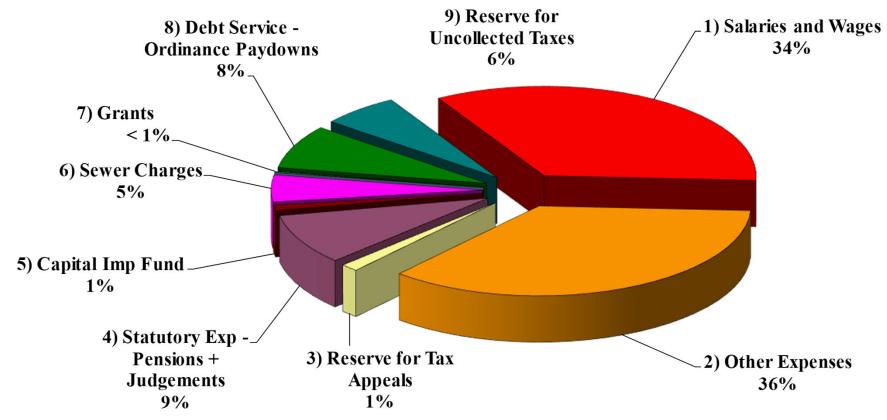
Breakdown of Expenses

	Proposed		Adopted				
	2022 Budget		2021 Budget		<u>\</u>	/ariance	<u>%</u>
Salary and Wages	\$	5,100,580	\$	4,995,548	\$	105,032	2.1
Other Expenditures*		5,319,863		4,789,625		530,238	11.1
Reserve for Tax Appeals		200,000		73,000		127,000	174.0
Statutory Exp/Pensions		1,233,007		1,112,750		120,257	10.8
Judgements		126,000		120,000		6,000	
Capital Improvements Fund/Projects		146,000		100,000		46,000	46.0
Sewer Charges		725,276		697,000		28,276	4.1
Public & Private Programs		17,756		48,414		(30,658)	(63.3)
Debt Service, Ordinance Paydowns		1,174,688		1,167,256		7,432	0.6
Res. for Uncollected Taxes		893,000		853,000		40,000	4.7
	\$	14,936,170	\$	13,956,593	\$	979,577	7.0%

^{*} Other Expeditures include: Employee Benefits, Insurance, Legal, Audit, Engineering, Utilities, Facility Costs, Celebratory Events, etc.









Appropriation CAP

2022 Current Budget CAP Spending (Increase of 6.7% or \$720,544)

\$11,469,467

Maximum permitted CAP Spending Includes CAP Bank

\$11,482,002

Amount below CAP

<u>\$12,535</u>




History of Tax Rate Apportionment

	Estimated 2022	_	2021 lopted	<u>In</u>	<u>crease</u>
MUNICIPAL/OPEN SPACE*	\$ 0.538	\$	0.515	\$	0.023
COUNTY/OPEN SPACE	0.255		0.257		(0.002)
LOCAL SCHOOL	0.798		0.806		(0.008)
REGIONAL SCHOOL	0.610		0.612		(0.002)
TOTAL	\$ 2.201	\$	2.190	\$	0.011

^{*} Includes Municipal Open Space Tax









Change in Assessed Value

Effect on Municipal Portion of Tax Bill – Average Residential Home*

Proposed	Actual	2022
<u>2021</u>	<u>2021</u>	<u>Increase</u>
\$ 4,188	\$ 3,955	\$ 233

^{* 2022} and 2021 Average Residential Home Value - \$793,230 and \$767,963, excludes municipal open space.